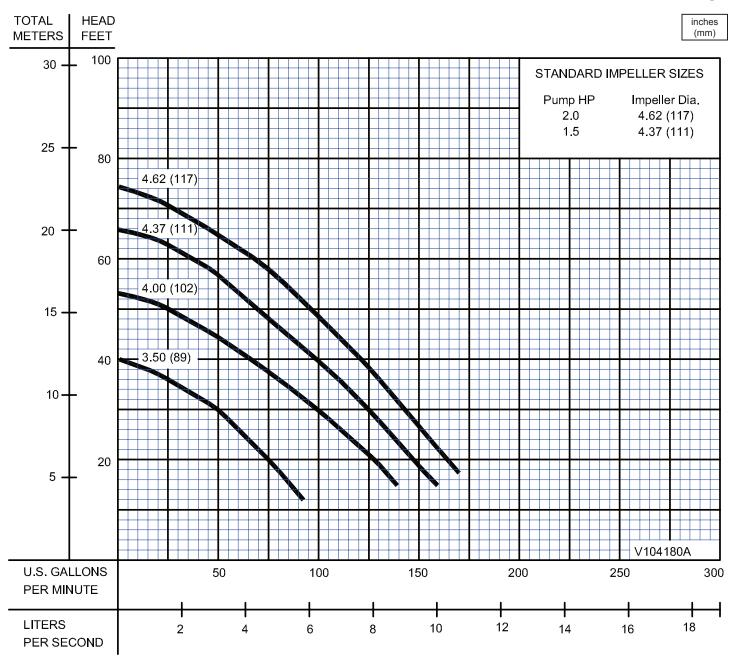
Series 2SEV-L

Performance Curve 1.5 & 2.0HP, 3450RPM, 60Hz

2" Discharge



Testing is performed with water, specific gravity 1.0 @ 68° F @ (20°C), other fluids may vary performance



PUMPS & SYSTEMS

S®

www.cranepumps.com

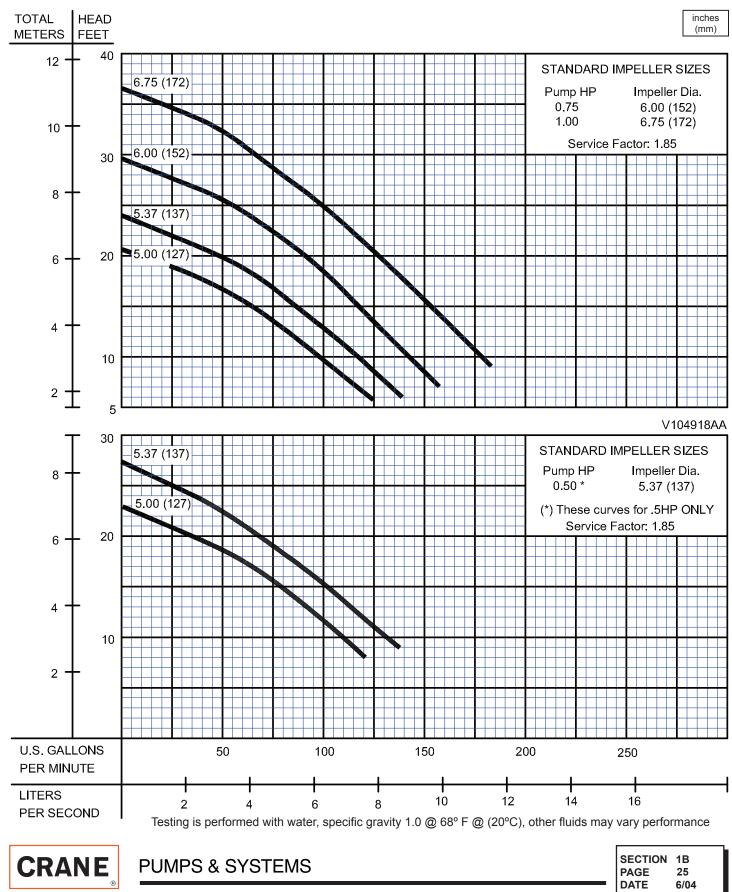
SECTION1BPAGE33DATE6/04

A Crane Co. Company USA: (937) 778-8947 • Canada: (905) 457-6223 • International: (937) 615-3598

Series 2SEV-L

Performance Curve .5, .75, 1HP, 1750RPM, 60Hz

2" Discharge





A Crane Co. Company USA

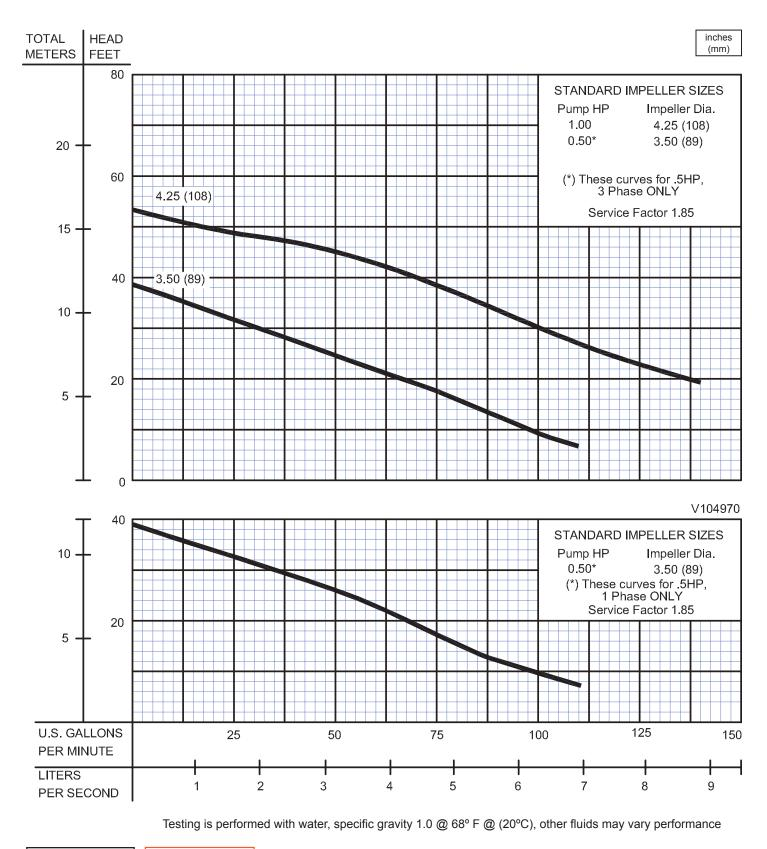
USA: (937) 778-8947 • Canada: (905) 457-6223 • International: (937) 615-3598

Series 2SEV-L

Performance Curve .5HP & 1HP, 3450RPM, 60Hz



2" Discharge



PUMPS & SYSTEMS

A Crane Co. Company

CRANE

SECTION 1B

PAGE

DATE

26

6/04